Quick Start Guide



I want to do a literature review

How can Covidence help me?

Covidence is a powerful tool designed to streamline production of high-quality evidence reviews. Working with your academic library, guide your team through the rigorous processes involved in a review.



Before you start Consult your library to see if Covidence is available.

01

Get started on your review

Define your research question



Assemble your team



Work with your friendly information specialist to define and run a search strategy



Get your preliminary list of references





Set up your Covidence project

Get your project and your team set up on Covidence:

Each team member sets up an individual account, then one person sets up the review and invites others to join.

sign up/sign in: covidence.org/sign_in

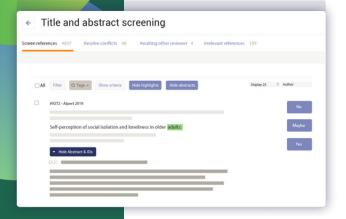
RESOURCES ON SETTING UP AND SIGNING INTO A COVIDENCE ACCOUNT: tiny.cc/xmfv2y

set up your review: tiny.cc/pnfv2y

Start	a new reviev	N	
Are you cre	ating a Cochrane review	n	
Name your	review		
		mal working title	You can change this late

03

Begin screening your references



You've set up your review and you've run your searches

- you're ready to import your references and start screening with your team!

IMPORT YOUR REFERENCES: tiny.cc/7nfv2y

SCREEN TITLES AND ABSTRACTS: tinv.cc/0ofv2v

Continue with full text review

When you've completed title and abstract screening

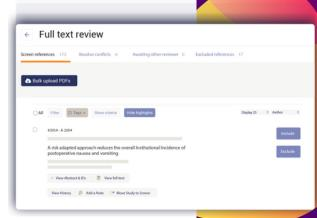
title and abstract screening, you'll have a much smaller list of studies that you want to review in more depth.

You're ready to do full text review!

FULL TEXT REVIEW:

tinyurl.com/tbo7hx6

IMPORT PDFS FOR FULL TEXT REVIEW IN BULK: tinyurl.com/s3u974d



05

Complete quality assessment and data extraction



You're ready for the most intensive task in your review; assessing the methodological quality of your included studies and extracting data relevant to answering your research question.

STARTING DATA EXTRACTION:

https://support.covidence.org/help/introducing-extraction-2-0

STARTING QUALITY ASSESSMENT:

tinyurl.com/yx2wgfzq

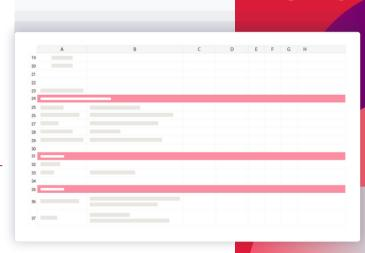
Finish and export data

06

You can export reference lists or data at any stage of your work in Covidence to meet the needs of your research project.

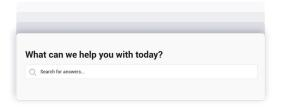
EXPORT REFERENCE LISTS: tiny.cc/wzfv2y

EXPORT TO EXCEL: tiny.cc/q0fv2y



What's next?

Once you've completed screening, assessment, and data extraction in Covidence, you can use the information you've gathered and exported for the next tasks in your evidence review project: whether you're doing a meta-analysis or narrative synthesis, the work you've done with Covidence will be organised and available for interpretation, write-up, and publication.



Want more information?

We've got a full range of resources to support every part of the process on our Knowledge Base:

support.covidence.org/help_center

Or send an email to our Community

Management team with your questions:

support@covidence.org

We're happy to help, whether it's with tech support or understanding how to make Covidence work better for you!